R software: advantages and opportunities

Antonio Gasparrini on behalf of the R.LSHTM group

Centre for Statistical Methodology (CSM) Forum

LSHTM 14 October 2011

A B A B A B A
 A
 A
 A
 A
 A
 A
 A
 A
 A
 A
 A
 A
 A
 A
 A
 A
 A
 A
 A
 A
 A
 A
 A
 A
 A
 A
 A
 A
 A
 A
 A
 A
 A
 A
 A
 A
 A
 A
 A
 A
 A
 A
 A
 A
 A
 A
 A
 A
 A
 A
 A
 A
 A
 A
 A
 A
 A
 A
 A
 A
 A
 A
 A
 A
 A
 A
 A
 A
 A
 A
 A
 A
 A
 A
 A
 A
 A
 A
 A
 A
 A
 A
 A
 A
 A
 A
 A
 A
 A
 A
 A
 A
 A
 A
 A
 A
 A
 A
 A
 A
 A
 A
 A
 A
 A
 A
 A
 A
 A
 A
 A
 A
 A
 A
 A
 A
 A
 A
 A
 A
 A
 A
 A
 A
 A
 A
 A
 A
 A
 A
 A
 A
 A
 A
 A
 A
 A
 A
 A
 A
 A
 A
 A
 A
 A
 A
 A
 A
 A
 A
 A
 A
 A
 A
 A
 A
 A
 A
 A
 A
 A
 A
 A
 A
 A
 A
 A
 A
 A
 A
 A
 A
 A
 A
 A
 A
 A
 A
 A
 A
 A
 A
 A
 A
 A
 A
 A
 A
 A
 A
 A
 A
 A
 A
 A
 A
 A
 A
 A
 A
 A
 A
 A
 A
 A
 A
 A
 A
 A
 A
 A
 A
 A
 A
 A
 A
 A
 A
 A
 A
 A
 A
 A
 A
 A
 A
 A
 A
 A
 A
 A
 A
 A
 A
 A
 A
 A
 A
 A
 A
 A
 A
 A
 A
 A
 A
 A
 A
 A
 A
 A
 A
 A
 A
 A
 A
 A
 A
 A
 A
 A
 A
 A
 A
 A
 A
 A
 A
 A
 A
 A
 A
 A
 A
 A
 A
 A
 A
 A
 A
 A
 A
 A
 A
 A
 A
 A
 A
 A
 A
 A
 A
 A
 A
 A
 A
 A
 A
 A
 A
 A
 A
 A
 A
 A
 A
 A
 A
 A
 A
 A
 A
 A
 A
 A
 A
 A
 A
 A
 A
 A
 A
 A
 A
 A
 A
 A
 A
 A
 A
 A
 A
 A
 A
 A
 A
 A

Antonio Gasparrini (R.LSHTM Group)

The R software

R is a freely-available programming language and software environment for statistical computing and graphics

Originally created by Ross Ihaka and Robert Gentleman at the University of Auckland in the early 90's

Currently maintained and extended by the *R Development Core Team* and a vast R community

Objects and environments

```
Define two objects:
```

- > x <- sort(runif(50,10,90))</pre>
- > y <- 10 + 0.2*x + rnorm(50,0,2)

Run a regression model and extract the coefficients:

```
> model <- lm(y^x)
```

> coef(model)

(Intercept) x 10.2740494 0.1957665

Multiple objects of different classes defined in an environment

Motto: 'everything is an object'



Programming in R

Functional and object-oriented programming style

Structure of a function:

- > fun <- function(arg1,arg2,...) {</pre>
- + expression1
- + expression2
- + ...

```
+ return(output)
```

```
+ }
```

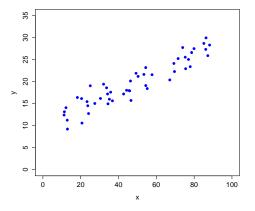
Example. A function for the mean:

```
> mymean <- function(object) sum(object)/length(object)
> mymean(x)
[1] 53.3065
```

(日) (同) (日) (日)

Graphics in R (I)

> plot(x,y,pch=19,col="blue",ylim=c(0,35),xlim=c(0,100))



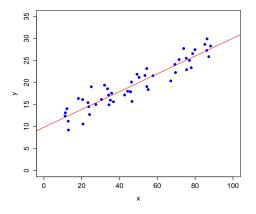
Antonio Gasparrini (R.LSHTM Group)

< 🗗

CSM Forum

Graphics in R (II)

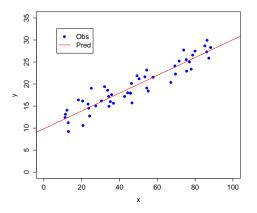
> abline(model,col=2)



Antonio Gasparrini (R.LSHTM Group)

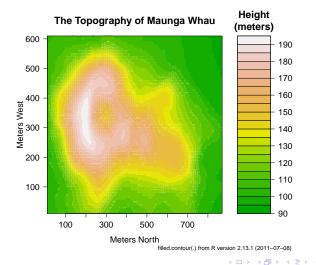
Graphics in R (III)

- > legend("topleft",c("Obs","Pred"),col=c(4,2),pch=c(19,NA),
- + lty=c(NA,1),inset=0.1)



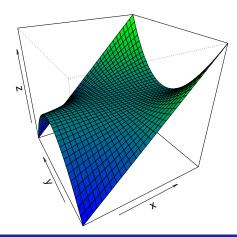
Antonio Gasparrini (R.LSHTM Group)

Advanced graphics (1)



Antonio Gasparrini (R.LSHTM Group)

Advanced graphics (2)





Antonio Gasparrini (R.LSHTM Group)

Packages

R computing structure is organized in packages: collections of code + data + documentation

Actually, something more: a *coherent functional environment* nested in the global environment, used for specific applications

A set of core packages are directly maintained and developed by the R Development Core Team

In addition, the capabilities of R are extended through user-created packages: on 13 Oct 2011, 3,350 deposited on CRAN

Open-source software

R is a free software released under the *GNU General Public License* This means:

- freely available without a fee
- free to see how it is written
- free to reuse the code under the same terms

The R community



Help and documentation

- Help pages
- Package vignettes
- Manuals (mostly free), books
- R mailing list, task views
- Search engines (RSeek, R-Search)
- Journals (R Journal, Journal of Statistical Software)

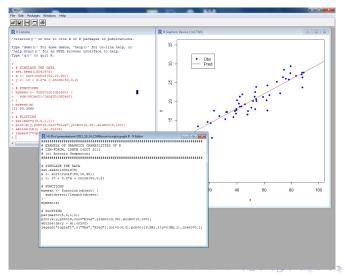
Antonio Gasparrini (R.LSHTM Group)

R software: advantages and opportunities



Image: A matrix of the second seco

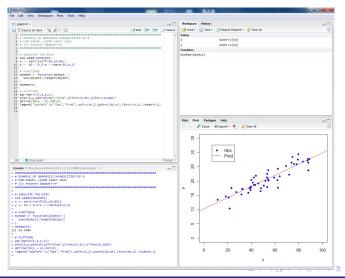
R console



Antonio Gasparrini (R.LSHTM Group)



GUI: RStudio



Antonio Gasparrini (R.LSHTM Group)

CSM Forum

So why using R?

- Freely available, open-source
- Performance comparable with (or superior to) other commercial software
- Flexible and easy programming methods
- High-level graphical capabilities
- Vast documentation, wide community of users

And:

- Optimal choice for LSHTM students from developing countries
- Standard software in other UK universities: Warwick, Lancaster, Oxford , Cambridge, UCL, Edinburgh, Glasgow

The R.LSHTM group

- Antonio Gasparrini
- Edmond Ng
- Jennifer Rogers
- Thomas Chu
- Richard Silverwood
- Jonathan Bartlett

- Tieble Traore
- Liz Turner
- David Prieto
- Rosalba Radice

Andrew Cox

Antonio Gasparrini (R.LSHTM Group)

Image: Image:

Activities within LSHTM

- Dedicated web-pages with info and links
- A mailing list (r@lists.lshtm.ac.uk)
- Planned R user meetings, with seminars and help desk
- Planned R courses, possibly starting early next year

Useful links

```
The R web-page:
http://www.r-project.org/
CSM R web-page:
http://csm.lshtm.ac.uk/themes/statistical-computing/r/
LSHTM R wiki:
http://wiki.lshtm.ac.uk/fsg/index.php5/R:RIndex
LSHTM R mailing list:
https://lists.lshtm.ac.uk/sympa/info/r
```

r@lists.lshtm.ac.uk

